

QUON 11-Litre

CW 26 400 | 460

6x4 Rigid



SPECIFICATIONS

Power: GH11TB - 294 kW (400 PS) @ 1600 rpm

GH11TD - 338 kW (460 PS) @ 1700 rpm

Torque: GH11TB - 2000 Nm (1475 lb.ft) @ 950 rpm

GH11TD - 2250 Nm (1659 lb.ft) @ 1000 rpm

Transmission: ESCOT-VI automated manual transmission (AMT)

Rear Leaf spring or electronically controlled air

Suspension: suspension

Wheelbase: Refer weights and dimensions table

GVM: 26,000 kg

GCM: 50,000 kg (400hp)

60,000 kg (460hp)

QUON UNIQUE FEATURES



NEW SMART FUEL EFFICIENT ENGINES WITH RESPECT FOR THE ENVIRONMENT

GH11 engine: fuel efficient, powerful and clean



SMART UPTIME

Quon has been designed to further optimise uptime, with superior reliability and increased maintenance intervals.



SMART SAFETY

Active safety with mechanical and electronic features throughout, including safety for vulnerable road users.



SMART PRODUCTIVITY

Light weight chassis helping to maximise payload. New engines with improved horsepower and torque to increase productivity.



SMART DRIVABILITY

The cabin has been designed with the user's comfort in mind, with outstanding ergonomics and visibility allowing the driver to concentrate on driving

UD Trucks Australia udtrucks.com/Australia

GENERAL SPECIFICATIONS

ENGINE

Model: GH11TB | GH11TD

Description: 6 cylinder, 4 stroke diesel engine

Displacement: 10,837 cc

Bore x stroke: 123 mm x 152 mm

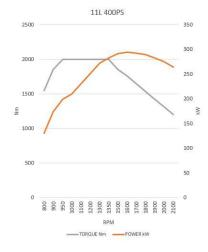
Compression ratio: 17.5:1

Max. governed

engine speed: 2,100 rpm

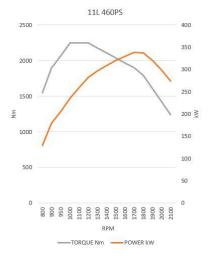
GH11TB400PS

294kW (400PS) @ 1,600rpm 2,000Nm (1475 lb-ft) @ 950 -1,350rpm



GH11TD460PS

338KW(460PS) @ 1,700rpm 2,250Nm (1659 lb-ft) @ 1,000 - 1,200rpm



SAFETY

Passive Safety: Highly rigid cabin

Side door beams

Front underrun protection system (FUPS) SRS driver steering wheel airbag Driver side seat belt with pre-tensioner Steering wheel & column with impact

absorption function

Active Safety: Traffic Eye Brake System

Traffic Eye Cruise Control with auto stop

and driver initiate go

LDWS (Lane Departure Warning System) Electronic Stability Control (UDSC) Automatic Hill Start Assist (HSA) Lane change support LHS & RHS Blind side information system LHS & RHS

Basic Safety: LED Headlamps

Disc brakes

Anti Locking Brake System Emergency Braking System UD Extra Engine Braking (UD EEB) Safe Brake Blending Immobiliser Two-step entry and exit

FUEL AND INTAKE SYSTEM

Fuel capacity: 400 litres

Injection type: High pressure common rail direct fuel

injection system

Filtration: Chassis mounted primary filter and

engine mounted secondary filter

EMISSION CONTROL

Emission standard: pPNLT (equivilant to Euro 6 emission

requirements)

Adblue capacity: 50 litres

Exhaust system: RHS chassis mounted box muffler

ELECTRICAL

Power: 24 volt, negative ground system

Battery capacity: 2 x 12 volt 165 Ah batteries

Alternator: 150 amp

TRANSMISSION

Make: UD Trucks

Model: ESCOT-VI (AT02612F)

Description: Automated manual transmission (AMT)

12 forward & 2 reverse gears

Shift type: Electronic shifter with fully automatic

or manual control

Gear ratios: 1st 11.73 **7**th 2.70

2nd 8th 9.21 2.12 3rd7.09 9th 1.63 4th 10th 5.57 1.28 5th **11**th 4.35 1 00 6th 12th 0.78 3.41 Rev 1 13.73 Rev 2 10.78

PTO capacity: 500 Nm @ 103% or 81% (PTR-FH6) 1000 Nm @ 115% or 90% (PTR-D)

FRONT AXLE AND SUSPENSION SYSTEM

Ground capacity: 8,200 kg

Axle type:
Suspension:
Reverse Elliot I-Beam
Parabolic leaf spring with
double acting shock absorbers

Spring dimensions: 400 double acting snock ab

Spring constant: 347.7 N/mm

REAR AXLE AND SUSPENSION SYSTEM

Ground capacity: 20,000 kg

Axle type / model: Single reduction, hypoid gear, with cross

locks

Final reduction ratio: 4.13, 4.50

LEAF SUSPENSION

Description: Multi-leaf spring suspension, with rubber

cushions

Leaf dimensions: 75mm x 1380mm

AIR SUSPENSION

Description: 8 air bag

Shock absorbers: Telescopic double acting

Road friendly

certification number: RF2099 (air only)

Control system: Electronic Controlled Air Suspension with

remote control mounted in cab (ECAS4)

BRAKES

Type: Electronic braking system (EBS)

with disc brakes on all axles

Front/Rear: 430 mm rotors / 430 mm rotors

Park brakes: Hand-operated pneumatic spring park

brake on drive axles

Auxiliary brake: Exhaust plus engine compression type

(FFB)

Trailer connections: Air and electrical connections to rear of

chassis

STEERING

Type: Recirculating ball and screw with

hydraulic assist

Steering gear ratio: 24.1 - 26.8 : 1

Column: Adjustable, tilt and telescopic control

Steering wheel: 460 mm diameter with ignition key

steering lock

WHEELS & TYRES

Wheels: 8.25in x 22.5in rim with 165mm offset

and ISO 10 stud pattern (335mm PCD)

Front tyres: 295/80 R22.5 Bridgestone R150Z

Rear tyres: 11R 22.5 Bridgestone M711AZ **Spare tyre:** 295/80 R22.5 Bridgestone R150Z

FRAME

Width: 850 mm

Side rail dimensions: 300 mm x 90 mm x 8 mm

Material: Rolled high tensile carbon steel

Tensile strength: 600MPa / 600N/mm²

DRIVER INFORMATION & CUSTOMISABLE COLOUR DISPLAY SCREEN

In Dash Warning Systems:

Visual warning lamps with audible warning tones, plus written warnings

displayed in full colour on the

information screen

In Dash Driver

Information: Customisable live information includes:

On board fuel coaching with economy tips, fuel & AdBlue usage, instant fuel consumption, digital speedo, trip computer including: time, distance & distance to empty. Hour meter, coolant temp, engine oil temp, transmission oil

temp, UDPC level, volt meter.

INTERNAL CABIN

Lighting: Dual ON/OFF/DOOR interior lights Interior

neon cabin lamp

Seating capacity: Two (three seats optional)

ISRI 6860/875 air suspended seat with integrated seat belt & adjustable arm rest.

Driver's seat: Adjustable height control & rebound

damper. With split seat back adjustments for recline & head rest position. Seat base tilt, seat cushion slide, seat air dump switch. Adjustable air bladders (4) for side

bolsters, upper & lower lumbar

Passenger seat/s: Assistant seat with adjustable back &

head rest

Sleeping capability: ADR 42/04 compliant sleeper bunk with

mattress and full curtains

Side windows: Power operated door glass

Security: Remote central locking with immobiliser

Air conditioning: Fully automatic climate controlled air

Fully automatic climate controlled air conditioning with recirculation filter

Multimedia unit: 8 inch high definition capacitive touchscreen with tilting function, AM-FM

radio, digital radio & internet radio (requires phone data), USB & auxiliary ports & PDF reader, standard WDR digital reverse camera with microphone & infrared function, four additional camera capable, Wi-Fi & phone tethering enabled, Bluetooth handsfree operation, Android connectivity, Apple connectivity with Siri inputs, truck specific satellite navigation with 3 free map upgrades.

Options available:

Cordless QI rated phone charging pocket, tyre pressure monitoring & reverse sensors

Storage: Multiple in-cab compartments

Power outlet: 24 volt 240W & 12 volt 120W in dash

DIN accessory fitment: Two DIN sized compartments

Floor covering: Vinyl

EXTERNAL CABIN

Cab Description: Forward control, pressed steel

construction

Mounting type: Full floating, 4 bag air suspended cab

with 4 dual acting shock absorbers and dual automatic height control valves.

Cab paint: Standard – Polar White

Inspection points: Back of the cab and front panel Bumper type: 3 piece with steel corner panels

Mirrors: Heated and electrically operated main

mirrors with flat glass, wide vision and passenger-side downward facing spot

mirrors

Lamps: LED head lamps (low beam)
Bumper mounted fog lamps

Roof mounted clearance lights

Wipers: Triple arm, 2 speed wipers with

variable intermittent operation and

integrated washers

Reversing system: Reverse beeper and digital infrared

camera with microphone

GENERAL SPECIFICATIONS

FACTORY OPTIONAL EQUIPMENT

Tyres: 275/70 R22.5

Wheels: Alcoa aluminium wheels

Rear engine PTO: DIN 5462 or Flange SAE1410; 650 Nm

capacity

Safety: Driver Alert System

Driver Monitoring System

Cab Interior: Leather steering wheel, woodgrain dash,

centre console or 2nd passenger seat

 Cab Exterior:
 Roof scoop, chrome grille, roof beacon

prep kit, bumper spoiler, passenger door peep window, cab auxilliary side windows

Additional Wheelbases: 4,250mm, 4,700mm & 5,100mm

Chassis: Additional 400 litre fuel tank (V

wheelbase only), front axle stabiliser.

Cab Paint: Custom paint colours.

UD CONNECT (FLEET MANAGEMENT)

Telematics hardware: In-cab GSM and GPS unit with SIM-card

connected to roof antenna

Subscription: 12 months included **Packages:** Fuel and Environment

Positioning

Key Reports: Total operational time and distance

Average speed and fuel consumption

Total CO² emission
Vehicle utilisation
Anticipating & braking
Engine & gear utilisation

Speed adaptation
Time idling (standstill)

WEIGHTS AND DIMENSIONS (approx.)

		Mas	ss (kg)			i) 400HP Vehicle Dimensions (mm)														
Variant	Wheelbase code	GVM*	GCM	Total Tare¹	WB	TWB	O	WO	НО	Н	RT	AS	ROH	CA	GC ²	FHF ²	FHR ²	Turning radius (kerb to kerb)	UD order code	
UD- Leaf	L T	26000 26000	50000		3700 5350		7867 11167	2490 2490	2970 2970	2062				2985 4635	249 249	1022 1026		6900 9300	CW26400LAI CW26400TAI	
UD- A ir	V	26000	50000		5800		11467	2490	2970	2062	1851			5085		1027	1028	9900	CW26400VA	

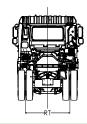
	Mass (kg)							ii) 460HP						Vehicle Dimensions (mm)								
Variant	Wheelbase code	GVM*	GCM	Front Tare¹	Rear Tare ¹	Total Tare¹	WB	TWB	OL	WO	НО	FT	RT	AS	ROH	CA	GC ²	FHF ²	FHR ²	Turning radius (kerb to kerb)	UD order code	
UD- Leaf	K	26000	60000	4374	3492	7866	3600	4285	7557	2490	2970	2062	1851	1370	2495	2745	249	1030	1038	6800	CW26460KAL	
P Air		26000	60000	4379	3453	7832	3600	4285	7557	2490	2970	2062	1851	1370	2495	2745	249	1027	1091	6800	CW26460KAA	

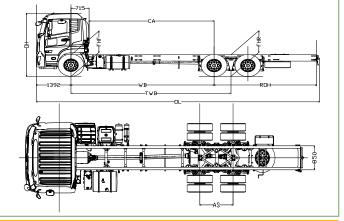
^{*}Rated GVM and axle capacities are subject to Federal, State and Territory legal requirements

⁴ For alloy rims add 18mm to both FT and RT measurements.

Based on vehicle with standard wheels and tyres.







WARRANTY

Standard warranty⁺ Cab corrosion warranty⁺ Extended warranty⁺⁺ 36 months / 500,000 kms 36 months / unlimited kms 60 months / 500,000 kms

hase is an estimation only based on standard model, includes fluids (not Diesel fuel or AdBlue) excludes driver and tools. Subject to +3% tolerance.

³ For alloy rims deduct 56kg from Front Tare and deduct 111kg from Rear Tare.

^{*}For details refer to your UD Trucks New Vehicle Warranty brochure

⁺⁺Purchased by the owner and covers selected factory items only. For details refer to your UD Trucks New Vehicle Warranty brochure